INFERNO ST-RR EVO Ver.1.00.D STAREVO



Driver Name		Date	Track	(Er	ngine	Gle	ow Plug	Fuel	
Spur Gear	Clutch Bell	Clutch	Spring	Clutch Shoe	Ti	res	Tire Ins	erts	Hea	ider/Pipe
Т	Т	0.95 1.0	' '	Aluminum X IFW339 IFW136 Carbon X						

Shock Set-up Silicone Oil Brand:

	Front	Rear
Shock Piston	□ Ø 1.2 X 6 □ Ø 1.3 X 5 □ Ø 1.3 X 6 □ Ø 1.4 X 5 □ Ø 1.2 X 8 □ Ø 1.3 X 8	□ Ø 1.2 X 6 □ Ø 1.3 X 5 □ Ø 1.3 X 6 □ Ø 1.4 X 5 □ Ø 1.2 X 8 □ Ø 1.3 X 8
Shock Oil	#	#
Shock Springs		
Chassis Height	mm	mm

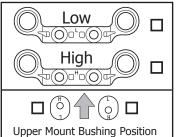
Suspension Rebound (with suspension fully extended)

Front	Rear
mm	mm

Camber Angle

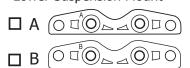
Front		Rea	ır
+	0	+	0
_		_	

Front Upper Suspension Mount





Lower Suspension Mount



Shock Tower Bushing Position

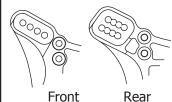


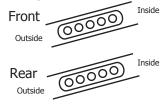
Differential Setup

	Front	Center	Rear
Diff Gear type	STD • LSD	STD • LSD	STD • LSD
Diff Oil wt			

Shock Mounting Positions

Shock Tower



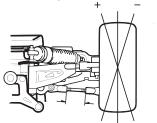


Suspension Arm

Front Toe Angle



Front Suspension

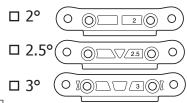


Rear Susper	sion Plate
7° (IEW302)	(IEW303) 30 F

Front Suspension Plate ☐ (IFW127) (IFW337) ☐

Wheelbase					
dicates the total width	Front Side	mm			
spacers installed fore d aft of the rear hubs.	Rear Side	mm			

Rear Suspension Holder

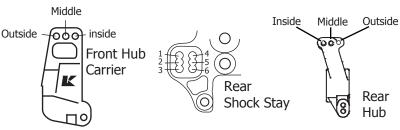


Rear Hub Hingepin Position ☐ Upper Lower ☐

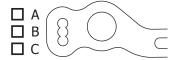
Comments: _	

Upper Link/Arm Position

	Front	Rear
Shock Stay		1 • 2 • 3 • 4 • 5 • 6
F/Hub Carrier&Rear Hub	Inside • Middle • Outside	Inside • Middle • Outside

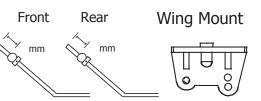


Steering Plate



Anti-Roll Bar Setting

Front	Rear
ϕ	φ
mm	mm



Wheel Hub

S (IF107B) M (IFW327BL) L (IFW328GM)